

Perfect pancake

Draw around the dotted line to create your own perfect pancake, then color it in.

Color me!

Draw some tasty toppings


If you don't want to draw your own toppings, you can cut out the shapes on the next page and stick them on instead.

For more information on *Cook in a Book* visit phaidon.com/childrens2016




Missing half

Let's draw! Trace the missing half of each item needed to make your pancakes.



frying pan



Carefully color in each half.





For more information on *Cook in a Book* visit phaidon.com/childrens2016


Wet or Dry

Do you know how to make a pancake?

Draw a CIRCLE around each of the

wet ingredients used.











How many wet ingredients did you find?









For more information on *Cook in a Book* visit phaidon.com/childrens2016

Matching pairs

